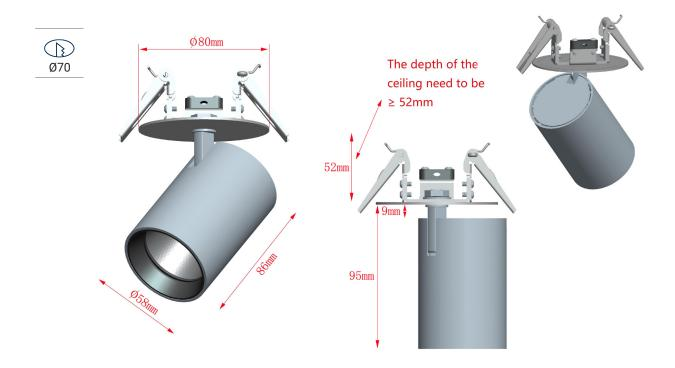




CARL SR-C139 (High Efficacy)

The Carl offers a sleek surface mounted LED spotlight ideal for retail, hospitality and general display applications. Carl offers a versatile range of light head designs, illumination levels and beam angles. With our market leading colour rendering and easy adjustability we confidently recommend Carl as an ideal luminaire to bring out the best in your design.



Model	System Power (W)	Source Lumen (Lm) (CRI>90, 3000K)	System Lumen (Lm) / Beam Angle (CRI>90, 3000K)			
			Narrow (10°/15°)	Medium (21°/28°)		Medium (41°)
SR-C139-A	6	801	608	601		603
SR-C139-B	9	1314	891	907		938
CRI	ССТ	Material	LED Lifetime	Colour	Voltage	Dimming
>90	3000K/4000K	Aluminium	L80(12K) > 66,000 hrs L90 (12K) > 41,000 hrs	BK / WH	220-240V	Available on request

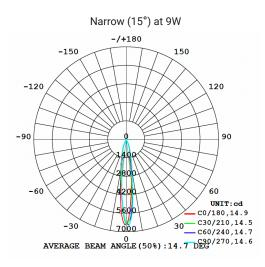


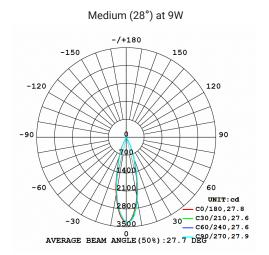
For office locations visit www.lpalighting.com

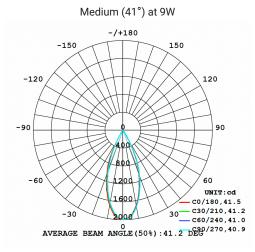
The information presented in this document is for information purposes only and does not constitute any obligation on our part. We reserved the right to make technical and design changes at any time and without notice.

Photometrics

(standard beam angles, alternative available on request)









For office locations visit www.lpalighting.com

The information presented in this document is for information purposes only and does not constitute any obligation on our part. We reserved the right to make technical and design changes at any time and without notice.