

## GENE SR-A155 (High Efficacy)

Gene is a compact luminaire ideal for display areas and small spaces. The flexible design has a horizontal rotation of up to 355° with a tilt up to 30°. Available in a recessed or surface spotlight version.



Model	System Power (W)	Source Lumen (Lm) (CRI>90, 3000K)	System Lumen (Lm) / Beam Angle (CRI>90, 3000K)			
			Narrow (17°)	Narrow (23°)	Medium (31°)	<b>Wide</b> (53°)
SR-A155-A	6	801	648	631	626	611
CRI	ССТ	Material	LED Lifetime	Colour	Voltage	Dimming
>90	3000K/4000K	Aluminium	L80(12K) > 66,000 hrs L90 (12K) > 41,000 hrs	BK / WH	220-240V	Available on request



For office locations visit <u>www.lpalighting.com</u>

The information presented in this document is for information purposes only and does not constitute any obligation on our part. We reserved the right to make technical and design changes at any time and without notice.

Accessories

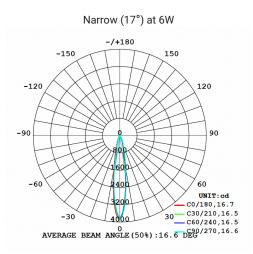
(available on request)



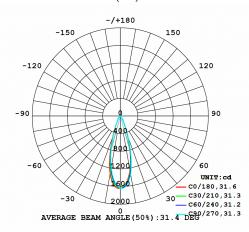
Honeycomb Louvre

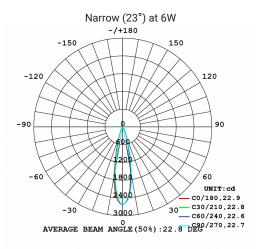
## Photometrics

(standard beam angles, alternative available on request)

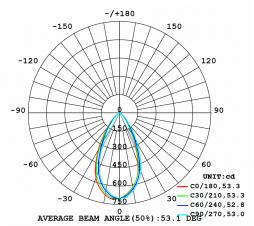


## Medium (31°) at 6W









LIGHTING AND ENERGY SOLUTIONS

For office locations visit www.lpalighting.com

The information presented in this document is for information purposes only and does not constitute any obligation on our part. We reserved the right to make technical and design changes at any time and without notice.