

090

MASTER ST-C399 (High Efficacy)

The newly designed Master series offers precision and versatility with its stylish appearance. Crafted with top-tier lenses as optical accessories and integrated driver adapters, glare is minimised to perfection, ensuring optimal illumination. Available in three sizes with accessory choices including cross louvre, honeycomb lens, wall washer, barn door and elliptic optical accessory.

All fixtures fit a standard three-circuit track and adjust through 90° vertical plane and 355° horizontal plane.



Model	System Power (W)	Source Lumen (Lm) (CRI>90, 3000K)	System Lumen (Lm) / Beam Angle (CRI>90, 3000K)			
			Narrow (21°/28°)	Medium (25°/31°)	Medium (29°/34°)	Wide (47°/46°)
ST-C399-A	9	1314	953	928	937	946
ST-C399-B	14	2016	1414	1373	1404	1395
CRI	ССТ	Material	LED Lifetime	Colour	Voltage	Dimming
>90	3000K/4000K	Aluminium	L80 (12K) > 66,000 hrs L90 (12K) > 41,000 hrs	BK / WH	220-240V	Available on request



For office locations visit www.lpalighting.com

The information presented in this document is for information purposes only and does not constitute any obligation on our part. We reserved the right to make technical and design changes at any time and without notice.

Accessories

(available on request)





Barn Door



Elliptical Lens



Cross Accessory

Honeycomb Louvre

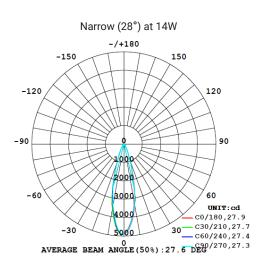


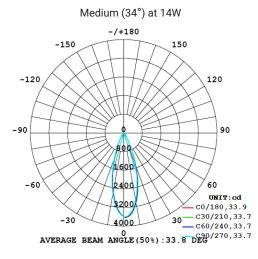
 \mathcal{V}

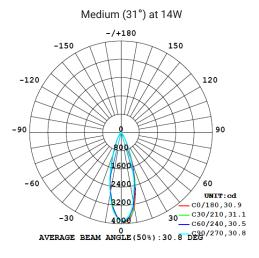
Wall Washer

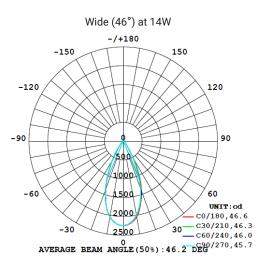
Photometrics

(standard beam angles, alternative available on request)









For office locations visit www.lpalighting.com

The information presented in this document is for information purposes only and does not constitute any obligation on our part. We reserved the right to make technical and design changes at any time and without notice.

