

GENE SS-A048

Gene is a compact luminaire ideal for display areas and small spaces. The flexible design has a horizontal rotation of up to 355° with a tilt up to 30°. Available in a recessed or surface spotlight version.





Model	Source Power (W)	System Power (W)	Source Lumen (Lm) (CRI>90, 3000K)	System Lumen (Lm) / Beam Angle (CRI>90, 3000K)			
				Narrow (20°)	Narrow (24°)	Medium (32°)	Wide (54°)
SS-A048-A	7	8	872	695	652	643	665
CRI	CCT	Material	LED Lifetime	Colour	Voltage	Dimming	
>90	3000K/4000K	Aluminium	L80(12K) > 66,000 hrs L90 (12K) > 41,500 hrs	BK / WH	220-240V	Available on request	

Ø14



Accessories

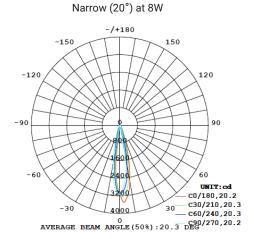
(available on request)



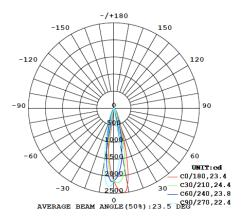
Honeycomb Louvre

Photometrics

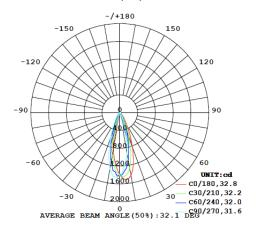
(standard beam angles, alternative available on request)



Narrow (24°) at 8W



Medium (32°) at 8W



Wide (54°) at 8W

