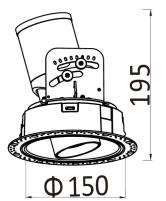
## SUMMER SR-A618 (Trimless)

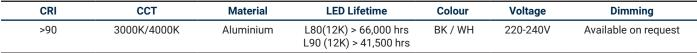
The Summer is an adjustable downlight series with the ability to shift modes as a recessed luminaire to a spotlight. Its high efficiency lens provides a uniformed light distribution. With a rotation up to 355° and vertical axis tilt of up to 30°, the Summer series delivers flexibility to suit a variety of applications.

Available in a trim version.





Model	Source Power (W)	System Power (W)	Source Lumen (Lm) (CRI>90, 3000K)	System Lumen (Lm) / Beam Angle (CRI>90, 3000K)			
				<b>Narrow</b> (14°/13°/17°/13°)	<b>Medium</b> (23°/22°/25°/23°)	<b>Medium</b> (36°/35°/37°/35°)	<b>Wide</b> (54°)
SR-A618-J	17	19	2117	1809	1992	2011	1972
SR-A618-K	25	28	2888	2423	2645	2680	2621
SR-A618-L	32	35	3985	3363	3655	3732	3656
SR-A618-M	32	37	3554	2961	3253	3306	3230
CRI	ССТ	Material	LED Lifetime	Colour	Voltage	Dimming	





For office locations visit <u>www.lpalighting.com</u>

The information presented in this document is for information purposes only and does not constitute any obligation on our part. We reserved the right to make technical and design changes at any time and without notice.

Accessories

(available on request)



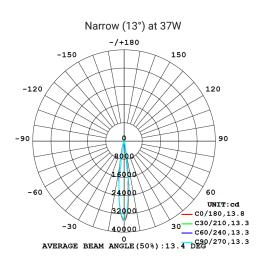


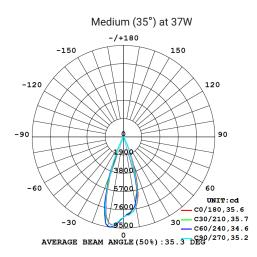
Honeycomb Louvre

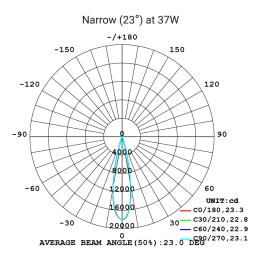
Elliptical Lens

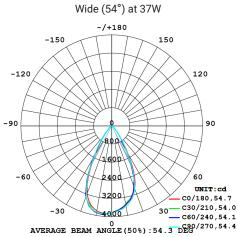
## **Photometrics**

(standard beam angles, alternative available on request)











For office locations visit www.lpalighting.com

The information presented in this document is for information purposes only and does not constitute any obligation on our part. We reserved the right to make technical and design changes at any time and without notice.