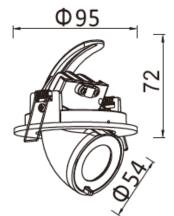


NANI SR-A341

The Nani series is a fully adjustable downlight. With up to 70° tilt and 355° rotation, this downlight proves an excellent option for narrow to medium beam spreads and wall washing in retail and commercial spaces.

Energy efficiency is a key component of our product focus and options for CCT colours.





Model	Source Power (W)	System Power (W)	Source Lumen (Lm) (CRI>90, 3000K)	System Lumen (Lm) / Beam Angle (CRI>90, 3000K)		
				Narrow (20°/23°)	Medium (27°)	Medium (30°/37°)
SR-A341-A	7	8	872	618	-	598
SR-A341-B	12	14	1586	1154	1151	1128
CRI	ССТ	Material	LED Lifetime	Colour	Voltage	Dimming
>90	3000K/4000K	Aluminium	L80(12K) > 66,000 hrs L90 (12K) > 41,500 hrs	BK / WH	220-240V	Available on reques

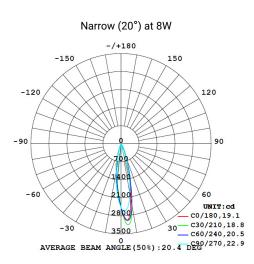


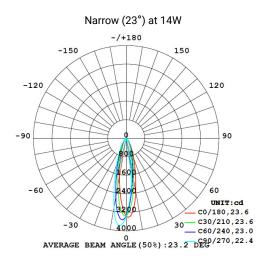
For office locations visit <u>www.lpalighting.com</u>

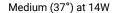
The information presented in this document is for information purposes only and does not constitute any obligation on our part. We reserved the right to make technical and design changes at any time and without notice.

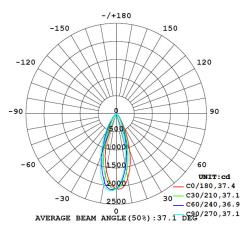
Photometrics

(standard beam angles, alternative available on request)

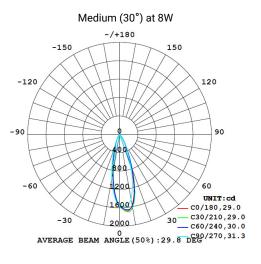


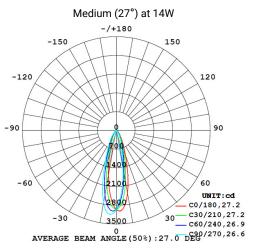












For office locations visit www.lpalighting.com

The information presented in this document is for information purposes only and does not constitute any obligation on our part. We reserved the right to make technical and design changes at any time and without notice.