

B 79 100mm Ø110

## LUX PRO

For high power accent lighting in commercial, hospitality and retail, our Lux Pro series ticks all the boxes. With a minimal design the Lux Pro is supported by superior performance. A compact size, maintained right across the power range, low glare easy installation & convenient changeover of lenses & reflectors makes Lux Pro a great choice.

Applications: Offices, retail stores, shopping centres, cafes, restaurants, supermarkets etc.

## **PRODUCT FEATURES**

- Light output: Up to 1,400Lm •
- . Efficacy: Up to 100Lm/W
- Ideal for all commercial applications
- Life time: L90 (10K) >55,000 hours
- Colour rendering exceeds CRI:80
- Beam Angle: 50° (30° option available) •
- CCT options: 3000K/4000K •
- UGR<15
- SDCM<3 •
- Protection rating IP54 weatherproof
- Available colour: white/black
- Dimming options on request
- **Five Year Warranty**



Model	System Lumen	System Power	Efficacy (Lm/W)	ССТ	Beam Angle
DL-LUXRS-11	1100Lm	11W	100Lm/W	3000K/4000K	50° (30° option available)
DL-LUXRS-15	1400Lm	15W	93Lm/W	3000K/4000K	50° (30° option available)
CRI	Material		Voltage	Colour	Dimming Options
>80	Aluminium		220-240V	White/Black	Available on request

Accessories



GA-LUX-D

GA-LUX-D

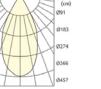
30° & 50° Lens



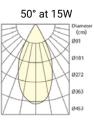
GA-LUX-D Black Reflector Round White Reflector Round

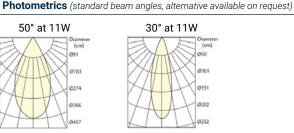


GA-LUX-D Matt Reflector Round



50° at 11W





30° at 15W



## For office locations visit www.lpalighting.com

The information presented in this document is for information purposes only and does not constitute any obligation on our part. We reserved the right to make technical and design changes at any time and without notice.