HADIS DS-A166

The Hadis is a contemporary surface mounted downlight perfect for commercial and retail environments. Ideal for high ceilings and precise illumination to highlight key design spaces. Its cylindrical construction with inbuilt driver offers a range of beam angles to ensure this is an excellent choice for a full range of applications. Available with white, black, silver and gold reflectors.

Available in surface mounted and pendant format. Other options include CCT colour and body colour.

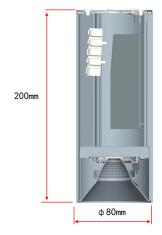


Model	Source Power (W)	System Power (W)	Source Lumen (Lm)	System Lumen (Lm) / Beam Angle (CRI>80, 3000K)		
				Medium (25°/23°)	Medium (36°/37°)	Wide (51°/53°)
DS-A166-A	6	7	909	673	689	702
DS-A166-B	12	14	1521	1269	1292	1277
CRI	ССТ	Material	LED Lifetime	Colour	Voltage	Dimming
>80/>90	3000K/4000K	Aluminium	50,000 hrs (L70)	BK / WH	220-240V	DALI



For office locations visit <u>www.lpalighting.com</u>

The information presented in this document is for information purposes only and does not constitute any obligation on our part. We reserved the right to make technical and design changes at any time and without notice.





Accessories

(available on request)

Reflectors available in different colours

White



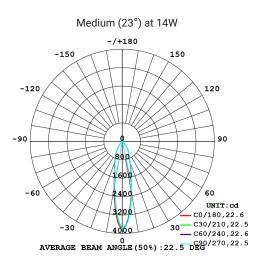


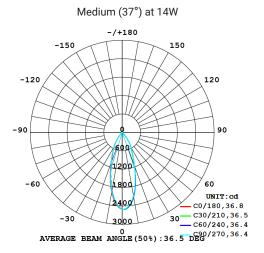
Silver

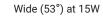


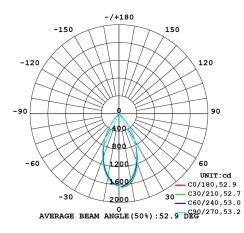
Photometrics

(standard beam angles, alternative available on request)











For office locations visit www.lpalighting.com

The information presented in this document is for information purposes only and does not constitute any obligation on our part. We reserved the right to make technical and design changes at any time and without notice.